


READ BEFORE ASSEMBLING:

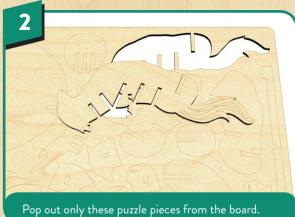
- Go through the instructions one step at a time.
- Don't punch out all of the pre-cut parts at once.
- Plywood thickness and color may vary.
- While not necessary, glue may be applied if desired.
- Adult supervision recommended.

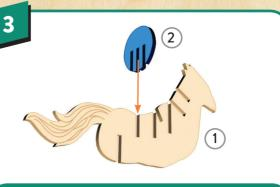




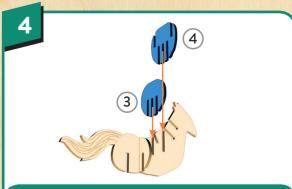








To put the two pieces together, match up the slots on each piece. Slide together.



Continue assembling by putting pieces together in numerical order.

