## **HOGWARTS CREST BUILDING INSTRUCTIONS**




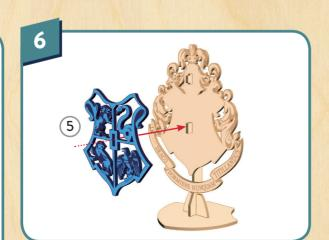
## READ BEFORE ASSEMBLING:

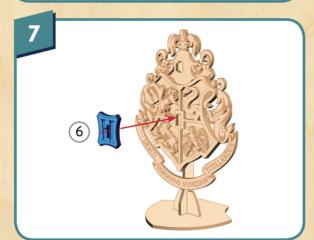
- Go through the instructions one step at a time.

- Go through the instructions one step at a time.
  Don't punch out all of the precut parts at once.
  Plywood thickness and color may vary.
  While not necessary, glue may be applied if desired.
  If you have trouble punching out the small pieces from the board, use tweezers or a toothpick to help.
  Adult supervision recommended.

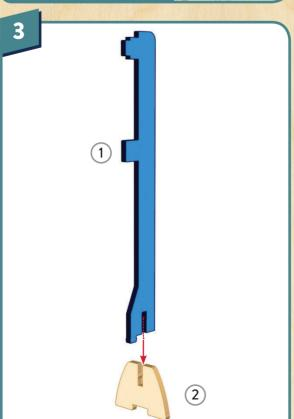









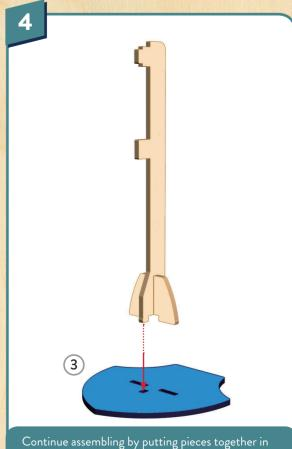














numerical order.

